


PRODUCT BROCHURE

the affordable energy storage People



















We're Polar ESS

Polar ESS, a proprietary brand of GivEnergy.

As an industry-leading provider of full range energy storage systems,

Polar ESS integrates R&D, manufacturing, and service to deliver comprehensive solutions for residential, commercial, and industrial applications.

Our complete ecosystem—from hybrid inverters and high-performance batteries to intelligent cloud platforms, making safe, efficient, and sustainable power solutions universally available.



Industry-leading inverters



Batteries



Energy management software



Reshaping the future of energy, empowering green living.



Together towards a carbon-neutral future.


Features and Advantages of Polar ESS

Polar ESS stands out as a one-stop energy solution provider with strong in-house software and hardware development capabilities. This ensures seamless and compatible communication across various products. Polar ESS begins with user needs and manages the entire process in-house, including design, research, production, sales, and after-sales support, allowing for efficient cost control and precise quality management.



0]

Key Milestones



2023

Polar ESS's flagship products - the Hybrid inverter and battery - have been launched.

GivEnergy has been rated as the UK's most preferred energy storage brand.

2024

have been launched.

The ALPS Cube Pro Series Inverter & Battery

Polar ESS products are installed in 15 countries.
GivEnergy established subsidiaries in the
Netherlands, Australia, and South Africa.

2020

GivEnergy becomes the UK's top selling battery storage brand.

Manufacturing center II expanded by 3 times. GivEnergy partners with octopus as a preferred supplier "1000 installations" milestone.

2021

Launching a global expansion strategy.



0

2022

2019

China company set up. GivEnergy becomes a preferred supplier to e.on.

Polar ESS is born

GivEnergy Group acquires its first

Uk manufacturing facility

China R&D: team has expanded threefold.



2017

血

Parent company GivEnergy is founded.

CONTENTS

Residential ESS

Single Phase AIO ESSP07



AIO ESS

POL-AIO-AC-13.5-8.0 POL-AIO-AC-13.5-10.0 POL-AIO-AC-13.5-12.0





AIO Gateway

POL-AIO-GW1-2



Single Phase Alps ESSP25





ALPS Hybrid inverter

ALPS HY3.6-GL ALPS HY4.6-GL ALPS HY5.0-GL ALPS HY6.0-GL ALPS HY8.0-GL





ALPS LV Battery

ALPS BA5.2



Single Phase POL ESSP13



05

POL Hybrid Inverter

POL-HY-3.6-GL POL-HY-4.6-GL POL-HY-5.0-GL POL-HY-6.0-GL POL-HY-8.0-GL



POL LV Battery

POL-BAT-5.0-W POL-BAT-10.0-W POL-BAT-15.0-W



• Three Phase ESS P31

Three Phase Hybrid Inverter

POL-3HY-6.0-HV POL-3HY-8.0-HV POL-3HY-10.0-HV POL-3HY-11.0-HV POL-3HY-15.0-HV POL-3HY-20.0-HV



HV Stackable Batteries

POL-BAT-10.2-HV POL-BAT-13.6-HV POL-BAT-17.0-HV POL-BAT-20.4-HV



Single Phase Alps Cube Pro ESSP19



ALPS Cube HY3.6 Pro ALPS Cube HY4.6 Pro ALPS Cube HY5.0 Pro ALPS Cube HY6.0 Pro



ALPS Cube Pro LV Battery

ALPS Cube BA5.2



Commercial & Industrial ESS

Monitoring Cloud Platform



SME C&I ESS

Polar-SME 30/64 -ID Polar-SME 50/64 -ID



Portal App

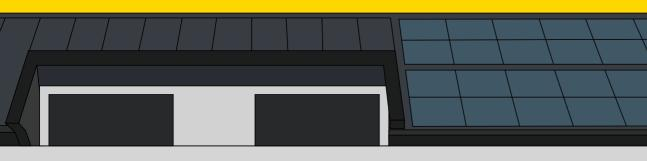


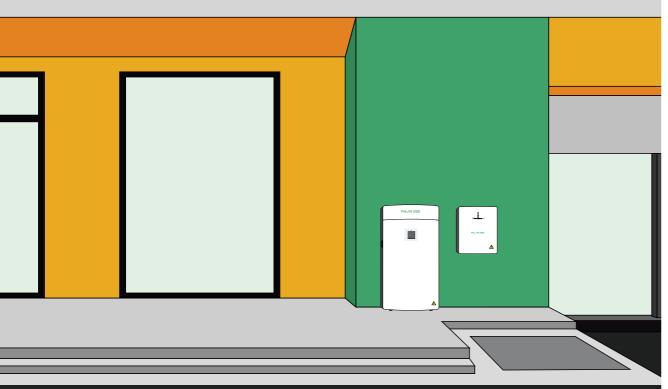


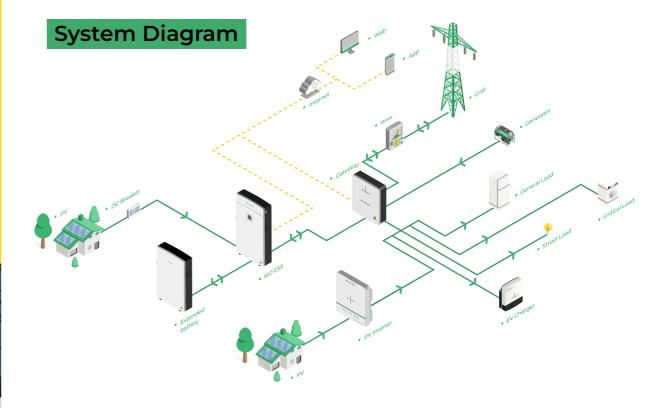
Single Phase

AIO Energy Storage System









The MPPTs, PCS, battery pack, BMS, EMS, intelligent air cooling systems are seamlessly integrated within a compact cabinet.

All-in-one Integration power home applications and off-grid shock load stable applications.

12kW high-power output

integrated from the grid, off-grid

can withstand 1.2 times the excess

output (10s), suitable for high-

Sufficient Power Supply Simple and efficient installation and line connection, faster and more efficient construction, saving preparation time, efficient web page and APP application, shortening commissioning and application time.

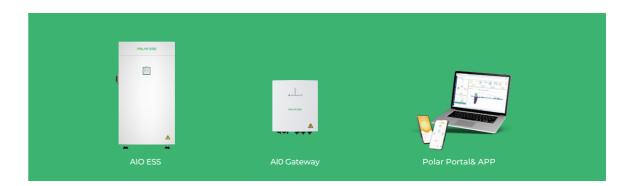
Easy to Install & Operate

All data, including cell voltages, pack temperatures, power and energy values, are regularly reported to the cloud. Mode selection and timed control are available via the web or APP, enabling a full remote monitoring platform.

Online Monitoring

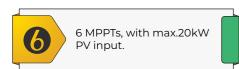


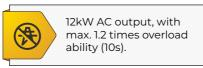
System Components





AIO ESS 8.0/10.0/12.0kW











Smart loads management, via intelligent gateway.
gaterray.

Model	POL-AIO-AC-13.5-8.0	POL-AIO-AC-13.5-10.0	POL-AIO-AC-13.5-12.0	
Input Data(PV)				
Max. DC Input power	13,000W	16,500W	20,000W	
Max. DC Input Power Of Single MPP Tracker				
Start-up Voltage				
Max. PV Open-circuit Voltage		600V		
MPPT Voltage Range		80V-550V		
Rated MPPT Voltage		360V		
Max. Input Current Max. PV Short-circuit Current		6*17A 6*23A		
MPP Tracker/No. Of Strings Per MPP Tracker		6/1		
Battery				
Battery Type		Li-ion		
Battery Voltage Range		260-346V		
Nominal Voltage		307V		
Max. Charging/Discharging Current	25A /41A	25A/41A	25A /41A	
Max. Battery Charging/	6,000W/8,600W	6,000W/10,600W	6,000W/12,600W	
Discharging Power			.,,,,,,,,,,,,,,,,,,,,,,,,,,,,,,,,,,,,,,	
Battery Communication Battery Capacity		CAN 13.5kWh		
Output Data (AC, On/Off Grid)		13.3KW11		
Rated AC Output Power	8,000W	10,000W	12,000W	
Max. Apparent Power	8,000VA	10,000VA	12,000VA	
Nominal Off-grid Power		12,000VA		
Peak Power (10s, Off-grid)		14,400VA		
Rated/Max. Output Current	34.8A	52A		
Nominal Grid Voltage/Range		230 V.a.c(180 to 270V.a.c)		
Nominal Frequency/Range		50 /60Hz; ±5Hz		
Power Factor(@Full Load)		>0.99		
Power Factor Range	0.8lagging-0.8leading			
THDI (@Rated Power)		<3%		
AC Output Type		Single phase; L+N+PE		
General Data				
Battery Max. Charging/Discharging Efficiency		96.50%		
Max. PV Efficiency	97.10%	97.30%	97.50%	
Euro Efficiency	96.60%	96.80%	97%	
PV MPPT Efficiency		99.90%		
Ingress Protection		IP65		
Protection Class		Class I		
Overvoltage Category		PV: II, Battery: II, AC: III		
Inverter Topology	P	V: Transformer-less; Battery: Transformer	r-less	
Cooling	Smart Fan Cooling			
Noise Emission (Typical)		≤50dB		
Operating Temperature Range				
		-20~+50°C		
Relative Humidity	0~100%, Non-condensing			
Altitude	4000m(Derating Above 2000 m)			
Dimensions (WxHxD)	600x1095x280(mm)			
Weight	231kg			
Self-consumption	<15W			
Max. Parallel Units	3			
Display	LCD &&APP			
Interface	RS485/WIFI/4G inside			
Warranty	5 years			
Certificates	IEC62619, IEC62040, IEC62477, IEC62109-1, IEC62109-2, AS/NZS4777.2:2020+A1, EN IEC 61000-6-3, EN IEC 61000-6-1			
		2.4 IEC 01000 0 0, ENTIEC 01000-6-1		



AIO Gateway Intelligent Management Box



Multi-load system distribution management.



Maximum 100A load access.



IP65, plug and play.



Diesel generator access support, intelligent SOC control.



Intelligent load power scheduling.



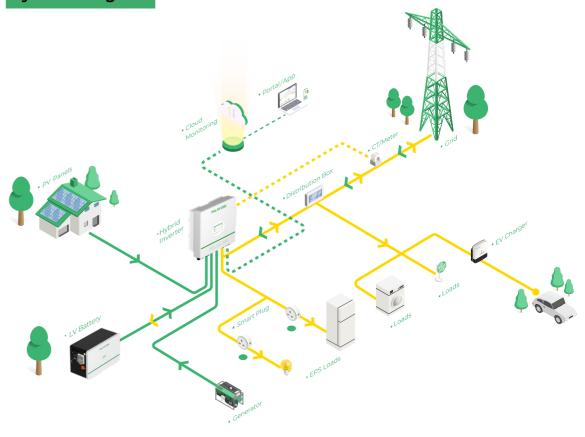
Multiple AIOs can be connected for scheduling.

Model	POL-AIO-GW1-2
Grid Output AC	
Nominal AC Power	23000W
Nominal AC Current	100A
Max. AC Current	100A
Rated Voltage	230V.a.c (180 To 270V.a.c)
Rated Grid Frequency	50/60±5Hz
Maximum Output Fault Current	6000A
Maximum Output Overcurrent Protection	100A
General Load Output AC	
Nominal AC Power	23000W
Nominal AC Current	100A
Max. AC Current	100A
Rated Voltage	230V.a.c (180 To 270V.a.c)
Rated Grid Frequency	50/60±5Hz
Maximum Output Fault Current	6000A
Maximum Output Overcurrent Protection	100A
Critical Load Output AC	
Nominal AC Power	9200W
Nominal AC Current	40A
Max. AC Current	40A
Rated Voltage	230V.a.c (180 To 270V.a.c)
Rated Grid Frequency	50/60±5Hz
Maximum Output Fault Current	6000A
Maximum Output Overcurrent Protection	40A
Smart Load Output AC	
Nominal AC Power	9200W
Nominal AC Current	40A
Max. AC Current	40A
Rated Voltage	230V.a.c (180 To 270V.a.c)
Rated Grid Frequency	50/60±5Hz
Maximum Output Fault Current	6000A
Maximum Output Overcurrent Protection	40A
Generator Output AC	
Nominal AC Power	9200W
Nominal AC Current	90A
Max. AC Current	90A
Rated Voltage	230V.a.c (180 To 270V.a.c)
Rated Grid Frequency	50/60±5Hz
Maximum Output Fault Current	6000A
Maximum Output Overcurrent Protection	90A
EV Charger Output AC	
Nominal AC Power	7200W
Nominal AC Current	32A
Max. AC Current	32A
Rated Voltage	230V.a.c (180 To 270V.a.c)
Rated Frequency	50/60±5Hz
Maximum Output Fault Current	6000A
Maximum Output Overcurrent Protection	32A
AIO Input AC	<u> </u>
Nominal AC Current	52A
Max. AC Current	52A 52A
Rated Voltage	230V.a.c (180 To 270V.a.c)
Rated Voltage Rated Frequency	50/60±5Hz
PV Input AC	30/60±3FIZ
Nominal AC Current	43A
Max. AC Current Rated Voltage	43A 230V.a.c (180 To 270V.a.c)
Rated Frequency AIO Parallel Input AC	50/60±5Hz
-	50.4
Nominal AC Current	52A
Max. AC Current	52A
Rated Voltage	230V.a.c (180 To 270V.a.c)
Rated Frequency	50/60±5Hz
General Data	
Dimensions(WxHxD)	380x460x150(mm)
Weight	18Kg
Protective Class	Class I
Operating Temperature Range	-20 ~ +50°C
Ingress Protection	IP65

Single PhasePOL Energy Storage System



System Diagram





Whole-Home Backup

Delivers uninterrupted power to your entire home during grid outages, keeping all essential systems and appliances running smoothly.



Diesel Generator Support


Integrates seamlessly with diesel backup power during outages to ensure a continuous electricity supply.




Versatile Applications

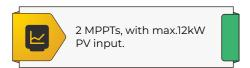
Compatible with AC-coupled systems, microgrids, smart loads, and more. We provide tailored solutions for both new solar installations and energy upgrades.

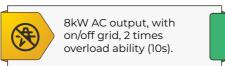
System Components





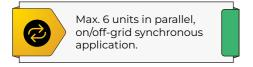
POL Hybrid Inverter 3.6/4.6/5.0/6.0/8.0KW











Model	POL-HY-3.6-GL	POL-HY-4.6-GL	POL-HY-5.0-GL	POL-HY-6.0-GL	POL-HY-8.0-GL
Input Data (PV)					
Max. DC Input Power	5400W	7000W	7500W	9000W	12000W
Max. PV Open-circuit Voltage		I	550V		
Start-up Voltage	_		90V		
MPPT Voltage Range					
	_	90V-530V			
Rated MPPT Voltage	_	360V			001/001
Max. PV Input Current	_		17A/17A		20A/20A
Max. PV Short-circuit Current			23A/23A		
MPP Tracker/No. of Strings Per MPP Tracker			2/1		
Battery					
Battery Type	•		Li-ion/Lead-acid		
Battery Voltage Range			40-60V		
Max. Charging Current		104A	112A	130A	175A
Max. Discharging Current	83A	104A	112A	130A	175A
		10-1/4	51.2V	1304	1734
Nominal Voltage					
Battery Communication			RS485/CAN		
Output Data(AC, On-grid)	7600\44	4600W	E000\\\	6000144	9000144
Rated/Max. AC Output Power	3600W 3600W	4600W 4600W	5000W 5000W	6000W	8000W
Max. Apparent Power Nominal Grid Voltage/Range		460000	230V.a.c; 180260V.a.c	80000	80000
Rated/Max. Current		20Aa.c.	21.7Aa.c.	26Aa.c.	34.7Aa.c.
Pass Through Current		20/ (3.0.		20 (3.0.	0 1.77 ta.e.
(From Grid To Off Grid)			50Aa.c.		
Nominal Frequency/Range			50Hz/60Hz; ±5Hz		
Power Factor(@Full Load)			>0.99		
Power Factor Adjustable Range			0.8lagging-0.8leading		
THDi (@Rate Power)			<3%		
AC Output Type			Single Phase; L+N+PE		
Output Data (AC, Backup)	3600W	4600W	F000W/	6000W	8000W
Nominal EPS Output Power EPS Peak Power(10s)			5000W 2 Times Of Rated Power, 10		80000
AC Nominal Voltage	_		230Va.c	,,,	
Rated/Max. Output Current		20Aa.c.	21.7Aa.c.	26Aa.c.	34.7Aa.c.
Nominal Frequency			50/60Hz		
Automatic Switch Time			≤10ms		
THDv(Linear Load)			<3%		
General Data					
Battery Max. Charging/ Discharging Efficiency			94%/94%		
PV To AC Max. Efficiency	 :		97.5%		
Euro Efficiency			96.5%		
PV MPPT Efficiency			99.9%		
Ingress Protection			IP65		
Noise Emission (Typical)	<30dB	<30dB	<30dB	<30dB	<45dB
Operating Temperature Range			-25~+60°C		
Full Load Operation Temperature			-25~+45°C		
Storage Temperature			-10~+45°C		
Cooling			Natural		Intelligent Cooling
Max. Altitude		40	00m (Derating Above 2000	0 m)	
Dimensions (WxHxD)	480x500x210(mm)			1	
Weight			18kg		20kg
Max. Parallel Units			6		
Self-consumption	<10W				
Protective Class Overvoltage Category	Class I				
	PV: II, Battery: II, AC: III PV: Transformer-less: Battery: Isolated				
Topology	PV: Transformer-less; Battery: Isolated				
Topology		LCD/LED&APP Communication With MeterPluggable Connector			
Display		Communica		le Connector	
			tion With MeterPluggab unicaiton With PortalWi		
Display		Comm	tion With MeterPluggab unicaiton With PortalWi WIFI/4G Optional	-Fi(USB)	
Display Interface	CE,	Comm EN50549, UKCA, NTS2.1, U	tion With MeterPluggab unicaiton With PortalWi	-Fi(USB) 97, G98, G99,C10/11, VDE-N	4105,



POL LV Battery 5.0/10.0/15.0kWh





6000+ cycles support.



Intelligent self-developed BMS, ensure the safe battery working.



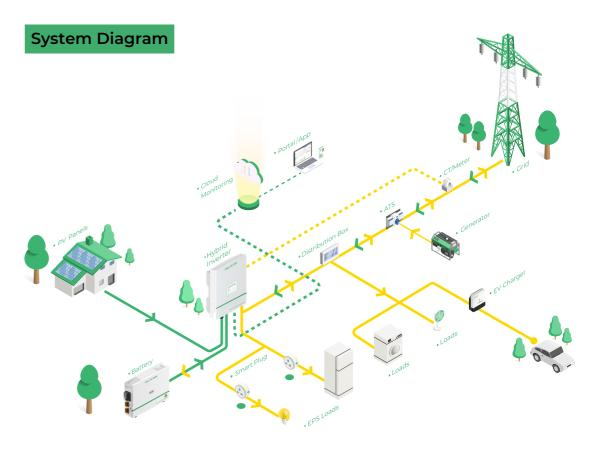
Model	POL-BAT-5.0-W POL-BAT-10.0-W POL-BAT-15.0			
Battery Moudles				
Cell Type		LFP		
Battery Energy	5.12kWh	14.336kWh		
Cell Capacity	100Ah	200Ah	280Ah	
Nominal Voltage		51.2V		
Battery Module Voltage Range		44.8-57.6V (Cell 2.8-3.6V)		
Nominal Current	100A	150A	160A	
Maximum Continuous Charging And Discharging Current	100A/100A	160A/160A	160/160A	
Peak Current	125A/3s	180A/3s	200A/3s	
Cycle Life*1	6000			
DOD(Depth Of Discharge)		93%		
General Data				
Dimensions(WxHxD)	520x310x224(mm)	520x585x224(mm)	480x670x230(mm)	
Weight	44±2kg	81±2kg	115±2kg	
Charging Temperature		-0 ~ 55°C		
Discharging Temperature		-10 ~ 55℃		
Storage Temperature	46 C ~55 C @7day SOC≥30% 36 C ~45 C @6months SOC≥30% -20 C ~35 C @1year SOC≥50% (Perform Maintenance Every 6 Months)			
Parallel Quantity	5			
BMS Communication	CAN/RS485			
Installation	Wall mounted / Ground mounted			
Ingress Protection	IP65(battery & Electricity)			
PACK Certification	CE, UN38.3, MSDS, IEC 62619			
Warranty	5 Year			

Remarks*1: Test Condition At 25°C ±2°C,0.5C/0.5C,90%DOD



Single Phase Alps Cube Pro **Energy Storage System**







Whole-Home Backup

Provides uninterrupted power to your entire home during grid outages, keeping all essential systems and appliances running smoothly.



Control Your Energy

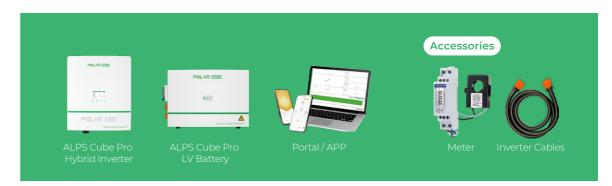
Seamlessly monitor and automatically manage your inverter, solar panels, batteries, loads, etc. with the Polar ESS App.




Robust

IP65 water and dust resistant, installable indoors or outdoors, and durable enough to function between -10 - 50°C.

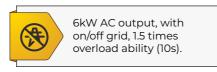
System Components



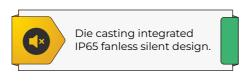


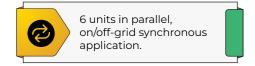
ALPS Cube Pro Hybrid Inverter 3.6/4.6/5.0/6.0KW



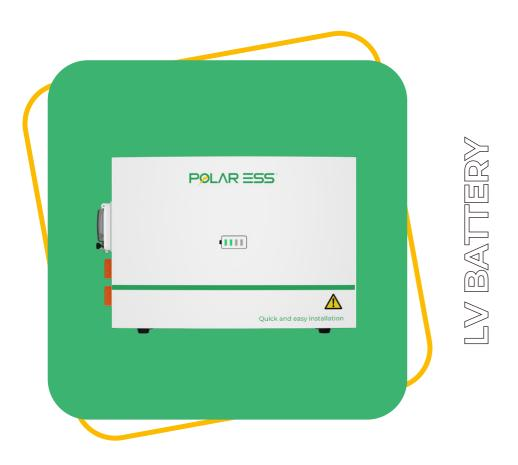




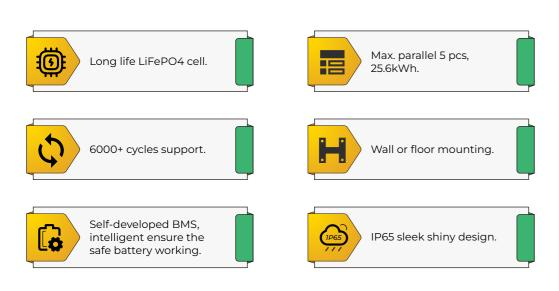




Communication Interface	Model	ALPS Cube HY3.6 Pro	ALPS Cube HY4.6 Pro	ALPS Cube HY5.0 Pro	ALPS Cube HY6.0 Pr		
State up Voltage							
MSPIT Parage	Max. DC Input Power	5400W	6900W	7500W	9000W		
MPPT Range	Start-up Voltage	-					
Nominal Voltage	Max. PV Voltage	-	6	00V			
Max. Short-circuit Current 723x Max. Input Current T/A/T/A Max. Input Current T/A/T/A Pastery 27 Sattery Usings Per MPPT Tracker Service of the Communication Interface Battery Voltage Range 14-7576V Charge/ Discharge Current 83A/83A 10-4A/104A 120A/20A 120A/20A Max. Battery Charge/ Discharge Current 83A/83A 10-4A/104A 120A/20A 120A/20A Max. Battery Charge/ Discharge Current 83A/83A 10-4A/104A 120A/20A 120A/20A Communication Interface RE4-8S/CAN CANDON/SECON 5000W/SECON 5000W/SEC	MPPT Range		90\	/-550V			
Maper Tacker	Nominal Voltage	-	3	60V			
MARY Tracker Norman	Max. Short-circuit Current	-	2*	*23A			
Battery York Battery Type Li-Innih.ead-acid Battery York Li-Innih.ead-acid Battery York 467-5756V Charge Discharge Current R34/85A 1044/100A 1204/120A 1204/120A Max Battery Charge/ Discharge Current R34/85A 1044/100A 1204/120A 2800W/8800W 5800W/8800W 5800W 5800W <t< td=""><td>Max. Input Current</td><td>-</td><td colspan="4">17A/17A</td></t<>	Max. Input Current	-	17A/17A				
Battery Type		-		2/1			
Battery Voltage Range	Battery						
Nominal Voltage	Battery Type		Li-ion/l	_ead-acid			
Change/Discharge Current	Battery Voltage Range	-	46.7	-57.6V			
Charge/ Discharge Current	Nominal Voltage	-		í-8V			
Max. Battery Charge Discharge Power Discha	<u> </u>		104A/104A	120A/120A	120A/120A		
Output Data(AC, On-grid) Sooow \$5000W \$6000W Nominal AC Output Power 3600W 4600W \$5000W 6000W Max. Apparent Powerv 160A 20A 217A 26A Nominal Grid Voltage/Range 230V.a.c, 180—270V.a.c	Max. Battery Charge/	-			5800W/5800W		
Output Data(AC, On-grid) SOOW \$000W \$00	Communication Interface		RS48	35/CAN			
Nominal AC Output Power 3600W 4600W 5000W 6000W Max Autput Current 16A 20A 217A 26A Nominal Frequency/Range 230V.ac; 180~270V.ac 3000W 4000W 5000W 3000W							
Max. Apparent PowerV 3600W 4600W 5000W 6000VA Max. Output Current 16A 20A 217A 26A Nominal Crid Voltage/Range 50 /60/Hz :5Hz		3600W	4600W	5000W	6000W		
Max Output Current 16A 20A 217A 26A Nominal Grid Voltage/Range 350Va.c.; BIO-270Va.c.	<u></u>						
Nominal Grid Voltage/Range 230Va.c; I80270Va.c Nominal Frequency/Range \$0,60Hz, ±5Hz Power Factor (@Full Load) 08 Lagging - 0.8 Leading Power Factor (@Full Load) 08 Lagging - 0.8 Leading HTDI (@Rate Power) \$3% AC Output Type \$10ms 1.5 ms 1.					-		
Nominal Frequency/Range 50/60Hz t5Hz Power Factor (@Full Load) 30/8 Lagding → SLeading Power Factor (@Full Load) OB Lagding → SLeading HDI (@Rate Power) 438 Lagding AC Output Type Single Plas=L+N+PE Output Data(AC, Back-up) Nominal EPS Output Power 3600W 4600W 5000W \$500W Nominal Prequency 16Aac. 20Aac. 217Aac. 26Aac. Nominal Frequency 50/60Hz					200		
Power Factor (@Full Load) >0.98 Lagging - 0.8 Leading Power Factor (@Full Load) 0.8 Lagging - 0.8 Leading THD (@Rate Power) <3% AC Output Type Single Phase;L+N+PE Output Data(AC, Back-up) Nominal EPS Output Power 3600W 4600W 5000W 5500W Nominal EPS Output Power 3600W 4600W 5000W 5500W Nominal Frequency 16Aa.c 20Aa.c 217Aa.c 26Aac. Nominal Frequency 50/60Hz 40Ac. 40Ac. 20Aac. 217Aa.c 26Aac. Nominal Frequency 50/60Hz 40Ac. 40Ac. 20Aac. 217Aa.c 26Aac. Nominal Frequency 50/60Hz 40Ac. 40		_					
Power Factor(@Full Load) O8 Leading THDI (@Rate Power)							
ThDi (@Rate Power) COUTUIN Type							
AC Output Data(AC, Back-up) Output Data(AC, Back-up) Single PhaseL+N+PE Nominal EPS Output Power 3600W 4600W 5000W 5500W Nominal Voltage 230√ac. 217Aac. 26Aac. Nominal Frequency 50/60Hz 217Aac. 26Aac. Automatic Switch Time 310ms 310ms </td <td></td> <td></td> <td></td> <td></td> <td></td>							
Output Data(AC, Back-up) Nominal EPS Output Power 3600W 4600W 5000W 5500W Nominal Voltage 230Va.c. 230Va.c. 26Aa.c. Rated/Max. Output Current 16Aa.c. 20Aa.c. 217Aa.c. 26Aa.c. Nominal Frequency 50/60Hz 430ms 450ms							
Nominal PSO output Power 3600W 4600W 5000W 5500W Nominal Voltage 230Aac. 217Aac. 26Aac. Nominal Frequency 50/60Hz 217Aac. 26Aac. Automatic Switch Time 510ms 510ms 510ms THDV (Linear Load) 510ms 510			Single Ph	ase;L+N+PE			
Nominal Voltage 250Vac. Rated/Max. Output Current 16Aa.c. 20Aa.c. 217Aa.c. 26Aa.c. Nominal Frequency 50/60Hz 40.00mm <							
Rated/Max. Output Current 16Aa.c. 20Aa.c. 21.7Aa.c. 26Aa.c. Nominal Frequency 50/60Hz ————————————————————————————————————	<u> </u>	3600W 			5500W		
Nominal Frequency 50/60 Hz Automatic Switch Time ±10 ms THDV (Linear Load) <3%			230	OVa.c.			
Automatic Switch Time THDV (Linear Load) General Data PV To AC Max Efficiency PV To AC Max Efficiency PV MPPT Efficiency PV MPPT Efficiency Protective Class Ingress Protection Protective Class Class I Noise Emission (Typical) Coperating Temperature Tange Cooling Relative Humidity Pelative Humidity Akititude Automatic (WHAD) Dimensions (WHAD) Attitude A	<u> </u>	16Aa.c.	20Aa.c.	21.7Aa.c.	26Aa.c.		
THDV (Linear Load) General Data PV To AC Max. Efficiency 97.60% Euro Efficiency 97% PV MPPT Efficiency 99.90% Ingress Protection IP65 Protective Class Class I Noise Emission (Typical) <30dB	Nominal Frequency		50/	60Hz			
General DataPV To AC Max Efficiency97.60%Euro Efficiency97%PV MPPT Efficiency99.90%Ingress ProtectionIP65Protective ClassClass INoise Emission (Typical)30dBOperating Temperature Tange-20~460 CCoolingNatureRelative Humidity0~100%, Non-condensingMax. Altitude4000m (Derating Above 2000 m)Dimensions (WxHxD)480~560~210 (mm)Weight30kgTopologyTransformerlessInterfaceCommunication With MeterPluggable Connector Communication With PortalWi-Fi(USB)or LANMonitoringWIFI/LAN/4G(Optional)Display LCDLED/LCD+APPCertificatesCE, UKCA, NTS21, UNE217001, UNE 217, NRS097, C98, G99, EN50549, C10/11, VDE-N4105, NTS21, UNE217001, AS47772	Automatic Switch Time		≤1	0ms			
PV To AC Max. Efficiency 97.60% Euro Efficiency 97% PV MPPT Efficiency 99.90% Ingress Protection IP65 Protective Class Class I Noise Emission (Typical) <30dB	THDv (Linear Load)		<	3%			
Euro Efficiency 97% PV MPPT Efficiency 99.90% Ingress Protection IP65 Protective Class Class I Noise Emission (Typical) 30dB Operating Temperature Tange -20~+60 °C Cooling Nature Relative Humidity 0~100%, Non-condensing Max. Altitude 4000m (Derating Above 2000 m) Dimensions (WMHXD) 480~560~210(mm) Weight 30kg Topology Transformerless Interface Communication With MeterPluggable Connector Communication With PortalWi-Fi(USB)or LAN Monitoring WIFI/LAN/4G(Optional) Display LCD LED/LCD+APP Certificates CE, UKCA, NTS21, UNE217001, UNE 217, NRS097, G98, G99, ENS0549, C10/11, VDE-N4105, NTS21, UNE217001, AS4777.2	General Data						
PV MPPT Efficiency99.90%Ingress ProtectionIP65Protective ClassClass INoise Emission (Typical)<30dB	PV To AC Max. Efficiency		97	.60%			
Ingress Protection IP65 Protective Class Class I Noise Emission (Typical) 300B Operating Temperature Tange -20~+60 C Cooling Nature Relative Humidity 0~100%, Non-condensing Max. Altitude 4000m (Derating Above 2000 m) Dimensions (WXHXD) 480×560×210 (mm) Weight 30kg Topology Transformerless Interface Communication With MeterPluggable Connector Communication With PortalWi-Fi(USB) or LAN Monitoring WIF/LAN/4G(Optional) Display LCD LED/LCD+APP Certificates CE, UKCA, NTS2.1, UNE 217, NRS097, C98, C99, EN50549, C10/11, VDE-N4105, NTS2.1, UNE 21700, AS4777.2	Euro Efficiency		g	97%			
Protective Class Class I Noise Emission (Typical)	PV MPPT Efficiency		99	.90%			
Noise Emission (Typical)<30dB	Ingress Protection		II	P65			
Operating Temperature Tange-20~+60 CCoolingNatureRelative Humidity0~100%, Non-condensingMax. Altitude4000m (Derating Above 2000 m)Dimensions (WxHxD)480×560×210(mm)Weight30kgTopologyTransformerlessInterfaceCommunication With MeterPluggable Connector Communication With PortalWi-Fi(USB)or LANMonitoringWIFI/LAN/4G(Optional)Display LCDLED/LCD+APPCertificatesCE, UKCA, NTS2.1, UNE217001, UNE 217, NRS097, G98, G99, EN50549, C10/11, VDE-N4105, NTS2.1, UNE217001, AS4777.2	Protective Class		Class I				
Cooling Relative Humidity O-100%, Non-condensing Max. Altitude 4000m (Derating Above 2000 m) Dimensions (WxHxD) Weight Topology Transformerless Interface Communication With MeterPluggable Connector Communication With PortalWi-Fi(USB)or LAN Monitoring WiFI/LAN/4G(Optional) Display LCD Certificates Ce, UKCA, NTS2.1, UNE217001, UNE 217, NRS097, G98, G99, EN50549, C10/11, VDE-N4105, NTS2.1, UNE217001, AS4777.2	Noise Emission (Typical)	<30dB					
Relative Humidity 0~100%, Non-condensing Max. Altitude 4000m (Derating Above 2000 m) Dimensions (WXHXD) 480×560×210(mm) Weight 30kg Topology Transformerless Interface Communication With MeterPluggable Connector Communication With PortalWi-Fi(USB)or LAN Monitoring WIFI/LAN/4G(Optional) Display LCD LED/LCD+APP Certificates CE, UKCA, NTS2.1, UNE217001, UNE 217, NRS097, C98, C99, EN50549, C10/11, VDE-N4105, NTS2.1, UNE217001, AS4777.2	Operating Temperature Tange		-20~	+60°C			
Max. Altitude4000m (Derating Above 2000 m)Dimensions (WxHxD)480×560×210(mm)Weight30kgTopologyTransformerlessInterfaceCommunication With MeterPluggable Connector Communication With PortalWi-Fi(USB)or LANMonitoringWIFI/LAN/4G(Optional)Display LCDLED/LCD+APPCertificatesCE, UKCA, NTS2.1, UNE217001, UNE 217, NRS097, C98, C99, EN50549, C10/11, VDE-N4105, NTS2.1, UNE217001, AS4777.2	Cooling	-					
Dimensions (WxHxD) Weight 30kg Topology Transformerless Interface Communication With MeterPluggable Connector Communication With PortalWi-Fi(USB)or LAN Monitoring WiFI/LAN/4G(Optional) Display LCD Certificates CE, UKCA, NTS2.1, UNE217001, UNE 217, NRS097, G98, G99, EN50549, C10/11, VDE-N4105, NTS2.1, UNE217001, AS4777.2	Relative Humidity						
Weight 30kg Topology Transformerless Interface Communication With MeterPluggable Connector Communication With PortalWi-Fi(USB)or LAN Monitoring WIFI/LAN/4G(Optional) Display LCD LED/LCD+APP Certificates CE, UKCA, NTS2.1, UNE217001, UNE 217, NRS097, G98, G99, EN50549, C10/11, VDE-N4105, NTS2.1, UNE217001, AS4777.2	Max. Altitude						
Topology Transformerless Interface Communication With MeterPluggable Connector Communication With PortalWi-Fi(USB) or LAN Monitoring WIFI/LAN/4G(Optional) Display LCD LED/LCD+APP Certificates CE, UKCA, NTS2.1, UNE217001, UNE 217, NRS097, G98, G99, EN50549, C10/11, VDE-N4105, NTS2.1, UNE217001, AS47777.2	Dimensions (WxHxD)						
Interface Communication With MeterPluggable Connector Communication With PortalWi-Fi(USB) or LAN Monitoring WIFI/LAN/4G(Optional) Display LCD LED/LCD+APP Certificates CE, UKCA, NTS2.1, UNE217001, UNE 217, NRS097, C98, C99, EN50549, C10/11, VDE-N4105, NTS2.1, UNE217001, AS4777.2	Weight						
Interface Communication With MeterPluggable Connector Communication With PortalWi-Fi(USB) or LAN Monitoring WIFI/LAN/4G(Optional) Display LCD LED/LCD+APP Certificates CE, UKCA, NTS2.1, UNE217001, UNE 217, NRS097, C98, C99, EN50549, C10/11, VDE-N4105, NTS2.1, UNE217001, AS47777.2	Topology						
Display LCD LED/LCD+APP Certificates CE, UKCA, NTS2.1, UNE217001, UNE 217, NRS097, G98, G99, EN50549, C10/11, VDE-N4105, NTS2.1, UNE217001, AS4777.2		Communication With MeterPluggable Connector					
Display LCD LED/LCD+APP Certificates CE, UKCA, NTS2.1, UNE217001, UNE 217, NRS097, G98, G99, EN50549, C10/11, VDE-N4105, NTS2.1, UNE217001, AS4777.2	Monitorina						
CE, UKCA, NTS2.1, UNE217001, UNE 217, NRS097, G98, G99, EN50549, C10/11, VDE-N4105, NTS2.1, UNE217001, AS4777.2							
<u> </u>		CE, UKCA, NTS2.1	CE, UKCA, NTS2.1, UNE217001, UNE 217, NRS097, G98, G99, EN50549, C10/11, VDE-N4105,				
Warranty 5 Year	Warranty	_		·			



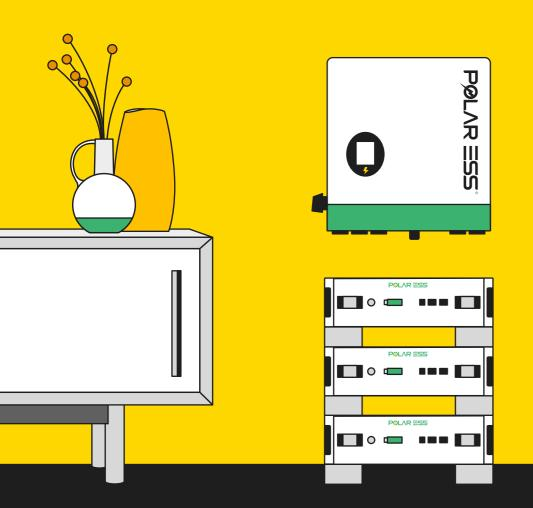
ALPS Cube Pro LV Battery

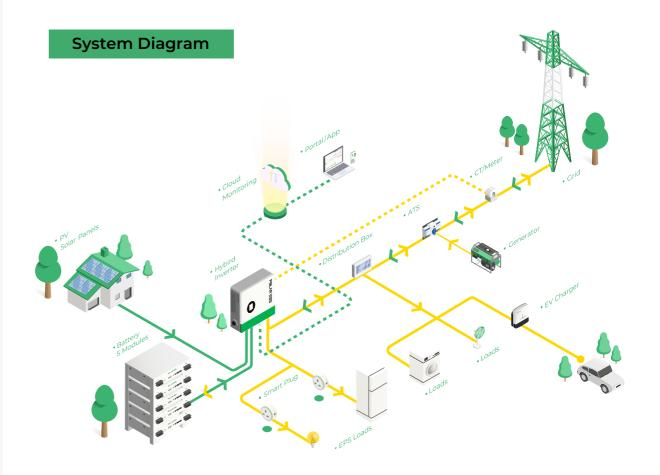


ALPS Cube BA5.2	
LFP	
5.12kWh	
100Ah	
51.2V	
44.8-57.6V (Cell 2.8-3.6V)	
60A	
100A/100A	
6000	
93%	
480x338x242(mm)	
48±2kg	
-0 ~ 55 °C	
-10 ~ 55°C	
5-95% RH	
Natural	
5	
CAN/RS485	
Rack Mounted / Ground Mounted	
IP65(Battery & Electricity)	
CE, UN38.3, MSDS, IEC 62619,UKCA, SABS EMC CoC	
5 Year	

Remarks*1: Test condition at 25 C ±2 C,0.5C/0.5C,90%DOD

Single Phase AIPS Energy Storage System







Whole-Home Backup

Provides uninterrupted power to your entire home during grid outages, keeping all essential systems and appliances running smoothly.



Smart Fan

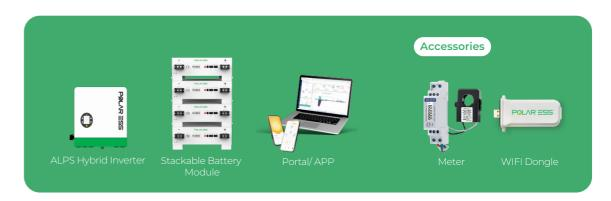
Automatically adjusts fan speed based on system conditions, ensuring quieter and more efficient performance.

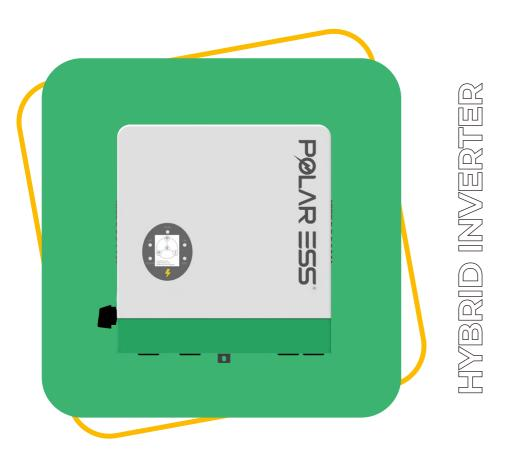


Control Your Energy

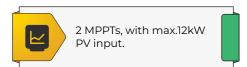
Seamlessly monitor and automatically manage your inverter, solar panels, batteries, loads, etc. with the Polar ESS

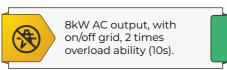
System Components





ALPS Hybrid Inverter 3.6/4.6/5.0/6.0/8.0KW

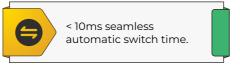








6 units in parallel, on/off-grid synchronous application.



Model	ALPS HY3.6-GL	ALPS HY4.6-GL	ALPS HY5.0-GL	ALPS HY6.0-GL	ALPS HY8.0-GL
Input Data (PV)	7121 0111010 02	7.E. 6 115 G.E	7.2. 011.0.0 02	7.2. 511. 515	7.2. 51515 52
Max. PV Input Power	5400W	7000W	7500W	9000W	12000W
Start-up Voltage			90V		
Max. PV Open-circuit Voltage			550V		
MPPT Voltage Range			90V-530V		
Rated MPPT Voltage		360V		3	80V
Max. PV Short-circuit Current			23A/23A		
Max. PV Input Current		17A/17A		204	√20A
MPPT Tracker/ No. of Strings Per MPPT Tracker			2/1		
Battery					
Battery Type			Li-ion/Lead-acid		
Battery Voltage Range			46.7-57.6V		
Nominal Voltage			51.2V		
Max. Charging/Discharging Current	83A/83A	104A/104A	112A/112A	130A/130A	175A/175A
Max. Charging/Discharging Power	4000W/4000W	5000W/5000W	5400W/5400W	6500W/6500W	8500W/8800W
Battery Communication			RS485 / CAN		
Output Data(AC, On-grid)					
Rated/Max. AC Output Power	3600W	4600W	5000W	6000W	8000W
Max. Apparent Power	3600VA	4600VA	5000VA	6000VA	8000VA
Rated/Max. Current	16Aa.c.	20Aa.c.	21.7Aa.c.	26Aa.c.	34Aa.c.
Nominal Grid Voltage/Range			230V.a.c / 180270V.a.c		
Nominal Frequency/Range			50Hz/60Hz;±5Hz		
Power Factor(@Full Load)			>0.99		1
Power Factor Adjustable Range			0.8 Lagging - 0.8 Leading		0.85 Lagging - 0.85 Leading
THDI (@Rated Power)			<3%		
AC Output Type Output Data(AC Back up)			Single phase;L+N+PE		
Output Data(AC, Back-up)	3600W	4600W	5000W	600014/	8000W
Nominal EPS Output Power EPS Peak Power (10s)	7200VA	9200VA	10000VA	6000W 12000VA	12000VA
AC Nominal Voltage	7255777	320077	230Va.c.	1200077	12000171
Rated/Max. Output Current	16Aa.c.	20Aa.c.	21.7Aa.c.	26Aa.c.	34Aa.c.
Nominal Frequency			50/60 Hz	1	
Automatic Switch Time			≤10ms		
THDv (Linear Load)			<3%		
General Data					
Battery Max. Charging/ Discharging Efficiency			94% / 94%		
PV To AC Max. Efficiency			97.00%		
Euro Efficiency			96.5%		
PV MPPT Efficiency	99.90%				
Ingress Protection	IP20				
Protective Class			Class I		
Overvoltage Category			PV: II, Battery: II, AC: III		
Cooling			Forced Air Cooling		
Noise Emission (Typical)	<45dB <58dB(@1r			<58dB(@1m)	
Operating Temperature Range			-20~+60°C		
Full load Operation Temperature			-20~+45°C		
Relative Humidity			0~100%, Non-condensing		
Max. Altitude		400	00m (Derating above 200	0m)	
Dimensions (WxHxD)			455×425×190(mm)		
Weight			22kg		24.7kg
Self-consumption			≤10W		
Display		C- :	LCD/LED+APP	la Cannact	
Interface	Communication with Meter - Pluggable Connector Communicaiton with Portal - Wi-Fi (USB)				
Certificates	CE, l	JKCA, G98, G99, NRS097, E	EN50549, C10/11, VDE-N410	95, NTS2.1, UNE217001, AS4	777.2
Warranty			3 Year		

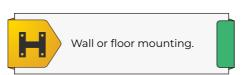


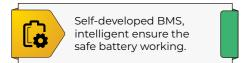
ALPS LV Battery











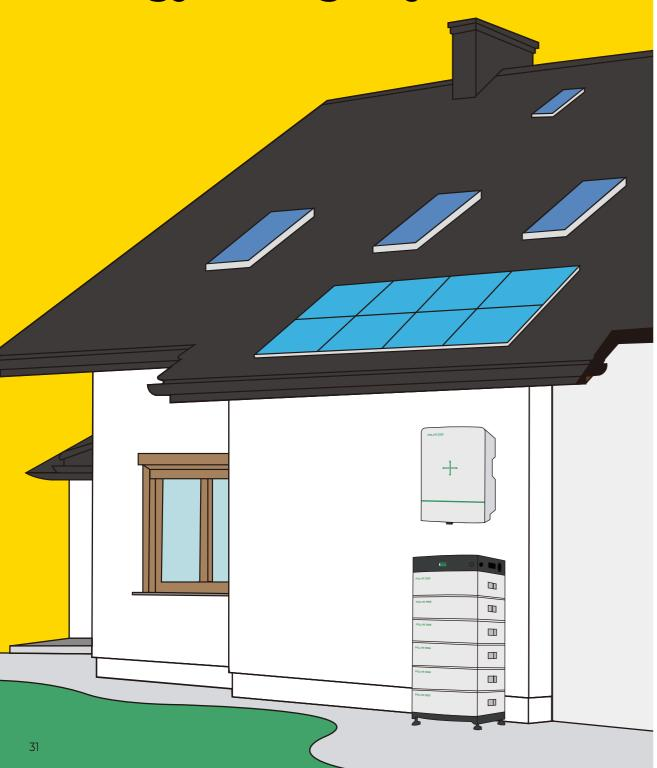


Model	ALPS BA5.2	
Battery Moudles		
Cell Type	LFP	
Battery Energy	5.12kWh	
Cell Capacity	100Ah	
Nominal Voltage	51.2V	
Nominal Current	100A	
Maximum Continuous Charging And Discharging Current	100A/100A	
Cycle Life ¹	6000	
DOD(depth Of Discharge)	93%	
General Data		
Dimensions(WxHxD)	505x480x134(mm)	
Weight	46±2kg	
Charging Temperature	-0 ~ 55°C	
Discharging Temperature	-10 ~ 55 °C	
Storage Temperature	46°C ~55°C @7day SOC≥30% 36°C ~45°C @6months SOC≥30% -20°C ~35°C @lyear SOC≥50% (Perform Maintenance Every 6 Months)	
Storage Hunidity	5-95% RH	
Maximum Operating Altitude	2000m (Derating Above 2000 m)	
Cooling	Natural	
BMS Communication	CAN/RS485	
Installation	Rack Mounted / Ground Mounted	
Ingress Protection	IP20(battery & Electricity)	
PACK Certification	CE, UN38.3, MSDS, IEC 62619, UKCA, SABS EMC CoC	
Warranty	5 Year	
D1-X1-T+		

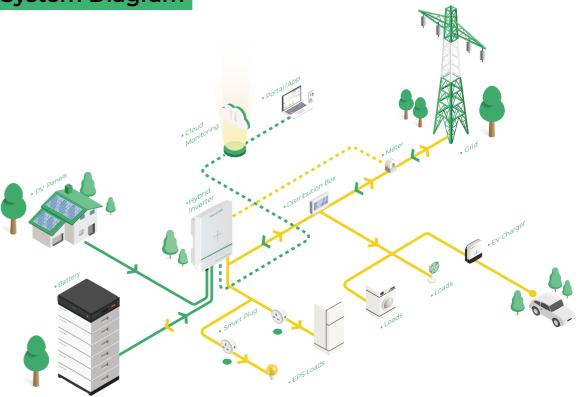
Remarks*1: Test condition at 25 °C ±2 °C,0.5C/0.5C,90%DOD

Three Phase

Energy Storage System



System Diagram





Stability

100% unbalanced load application, resilient to power fluctuations, ensuring smooth operation.



High Power & Scalability

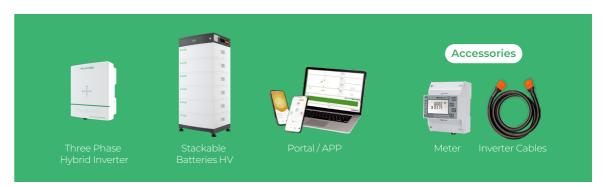
Maximum single-unit output power of 20kW, with the ability to connect up to 6 units in parallel, alleviating concerns for small-scale commercial electricity use.



Save on Energy Costs

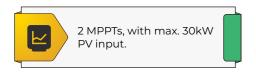
Each unit can be paired with a maximum 80kWh battery, fully utilizing PV and battery power to reduce grid electricity bills.

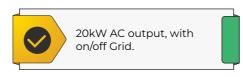
System Components





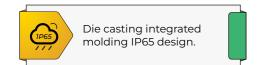
Three Phase Hybrid Inverter 6.0/8.0/10.0/11.0/15.0/20.0KW











10 section battery charging and discharging settings, free deployment.
--

Model	POL-3HY-6.0-HV	POL-3HY-8.0-HV	POL-3HY-10.0-HV	POL-3HY-11.0-HV	POL-3HY-15.0-HV	POL-3HY-20.0-HV	
Input Data(PV)							
Max. DC Input Power	9000W	12000W	15000W	15000W	22500W	30000W	
Start-up Voltage			200V				
Max. PV Open-circuit Voltage	1000V						
MPPT voltage range	200V - 850V						
Rated MPPT Voltage	600V						
Max. PV Short-circuit Current		20A 37.5A					
Max. PV Input Current		15	30A				
MPPT Tracker / No. Of Strings	2/1 2/2						
Per MPPT Tracker		-	-7'			Z/ Z	
Output Data(AC, On-grid)				******	25000111		
Rated/Max. AC Output Power	6000W	8000W	10000W	11000W	15000W	20000W	
Max. Apparent Power	6000VA	8000VA	10000VA	11000VA	15000VA	20000VA	
Rated/Max. Current	8.7A 11.6A 14.5A 15.9A 21.7A 29A						
Nominal Grid Voltage/Range	230/400V.a.c						
Nominal Frequency/Range	50/60 Hz; ±5Hz						
Power Factor(@Full Load)	>0.99						
Power Factor Adjustable Range	0.8Lagging-0.8Leading						
THDi (@Rate Power)	3%						
AC Output Type			Three Phase; 3L	/N/PE			
Battery							
Battery Type			Li-ion or Lead	Acid			
Battery Voltage Range	200-600V 200-800V						
Nominal Voltage	450V						
Max. Charge / Discharge Current	25A/25A				50A / 50A		
Max. Battery Charging/	6000W/6000W	8000W/8000W	10000W / 10000W	11000W/11000W	15000W / 15000W	20000W / 20000W	
Discharging Power Battery Communication			CAN				
-			27117				
Output Data (AC, Backup)	6000W	200014/	1000014/	77000147	3500014/	2000014/	
Nominal EPS Output Power	600044	8000W	10000W	11000W	15000W	20000W	
AC Nominal Voltage	0.54	71.64	230/400V.a.		23.774	204	
Rated/Max. Output Current	8.7A	11.6A	14.5A	15.9A	21.7A	29A	
Nominal Frequency	50/60 Hz						
Automatic Switch Time	≤10ms						
THDv(Linear load)			<3%				
General Data							
Battery Max. Charging/ Discharging Efficiency	97.5%/97% 98%/97.8%					5/97.8%	
PV To AC max. Efficiency	97.9% 98.5%						
Euro Efficiency	97%						
PV MPPT Efficiency	99.9%						
Ingress Protection	IP65						
Noise Emission (Typical)	<30dB <5SdB						
Operating Temperature Range	-25~+60 °C						
Relative Humidity		0~100%, Non-condensing					
Smart Fan Cooling		Natural					
Max. Altitude	4000m(Derating Above 2000 m)						
Dimensions (WxHxD)	480x658x214(mm)						
Weight	35kg 40kg						
Max. parallel units	NO 6						
Self-consumption	<15W						
Protective Class	Class I						
Overvoltage Category	PV: II, Battery: II, AC: III						
Topology	Transformer-less						
Display	LED&APP						
	RS485*2 For Meter And EMS;						
Interface	CAN For Battery BMS; WiFi/LAN For Remote Monitoring						
Certificates	CE, UKCA, C98, C98-NI, C99, EN50549, C10/11, VDE-N4105, NTS2.1, AS4777.2, IK10, PSE-2018, NRS097 CE, UKCA, C98, C98-NI, C99, EN50549, C10/11, VDE-N4105, NTS2.1, AS4777.2, IK10, PSE-2018, NRS097, IEC 62109, AS60947						
Warranty							



HV Stackable Batteries 10.2/13.6/17.0/20.4kWh









Intelligent self-developed BMS, ensure the safe battery working.



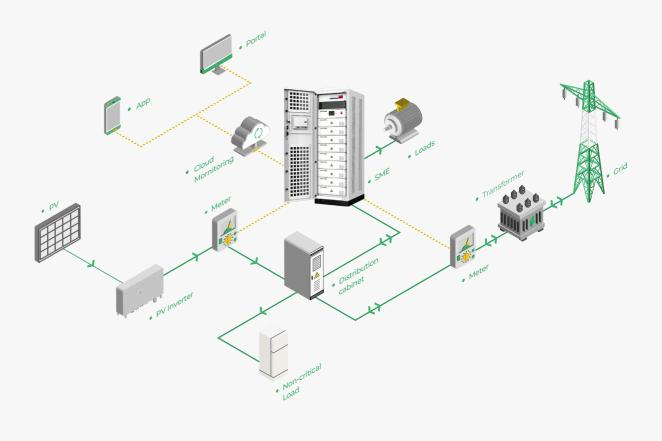
Model	POL-BAT-10.2-HV	POL-BAT-13.6-HV	POL-BAT-17.0-HV	POL-BAT-20.4-HV				
Integral Module								
Battery Energy	11981Wh	15974Wh	19968Wh	23962kWh				
Usable Energy	10200Wh	13600Wh	17000Wh	20400Wh				
Nominal Voltage	230Vdc	307Vdc	384Vdc	460Vdc				
Nominal Current	25A							
Maximum Continuous Charging And Discharging Current	25A/25A							
Maximum Power	5750W / 5750W	7675W / 7675W	9600W / 9600W	11500W / 11250W				
Cycle Life*1	6000							
General Data								
Dimensions(WxHxD)	480x650x380(mm)	480x800x380(mm)	480x950x380(mm)	480x1100x380(mm)				
Weight	121kg	156.5kg	192kg	227.5kg				
Charging Temperature	-0 ~ 55℃							
Discharging Temperature	-10 ∼ 55 C							
Storage Temperature	46 C ~55 C @7day SOC≥30% 36 C ~45 C @6months SOC≥30% -20 C ~35 C @1year SOC≥50% (Perform Maintenance Every 6 Months)							
Storage Hunidity	5-95% RH							
Maximum Operating Altitude	2000m (Derating Above 2000 m)							
Cooling	Natural							
Parallel Quantity	4							
Protective Class	Class I							
Installation	Wall Mounted / Ground Mounted							
Ingress Protection	IP65(Battery & Electricity)							
Display	LED							
PACK Certification	CE, UN38.3, MSDS, IEC61000, IEC 62619, VDE2510-50							
Warranty	5 Year							

Remarks*1: Test condition at 25 $^{\circ}$ C ±2 $^{\circ}$ C,0.5C/0.5C,90%DOD



Commercial & Industrial Energy Storage System

System Diagram



The PCS, battery pack, BMS, EMS, air conditioning, and fire protection are within a compact cabinet.

All-in-one Integration



Allows for flexible system scale expansion through the parallel use of multiple machines.

Modular Design Factory pre-assembly enhances system integration, simplifying transportation and deployment on site.

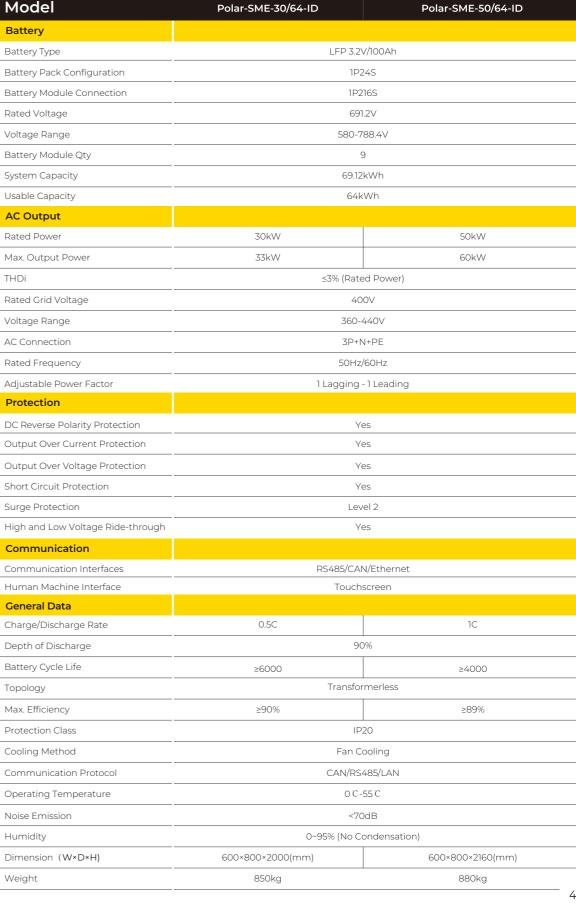




SME Commercial ESS I 69kWh

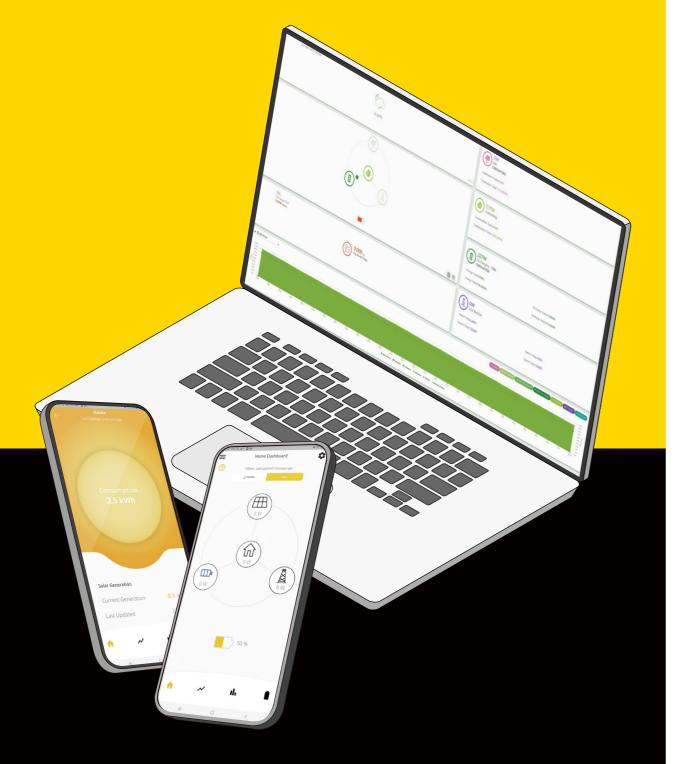
A battery and PCS combined – unrivalled for power and price point.

With the Commercial ESS, you can power your small to medium sized enterprise even the highest demand loads with maximum efficiency, minimum energy costs. It's suitable for various industrial parks, malls, hotels, hospitals, etc.



Monitoring Cloud Platform

Big on control, smart on energy.



The Portal.

Your portal hosts the full details of your energy data. It's for detailed management and monitoring.



For online portal access, please visit: https://cloud.polar-ess.co.uk

Remotely manage your system in the cloud with total control.

Get clicky with our clean, easy-to-use interface.

Get up close and personal with your data with up-to-the-minute visibility, and granular insights.

The App.

Your app is lighter and designed to keep

you connected on the go.

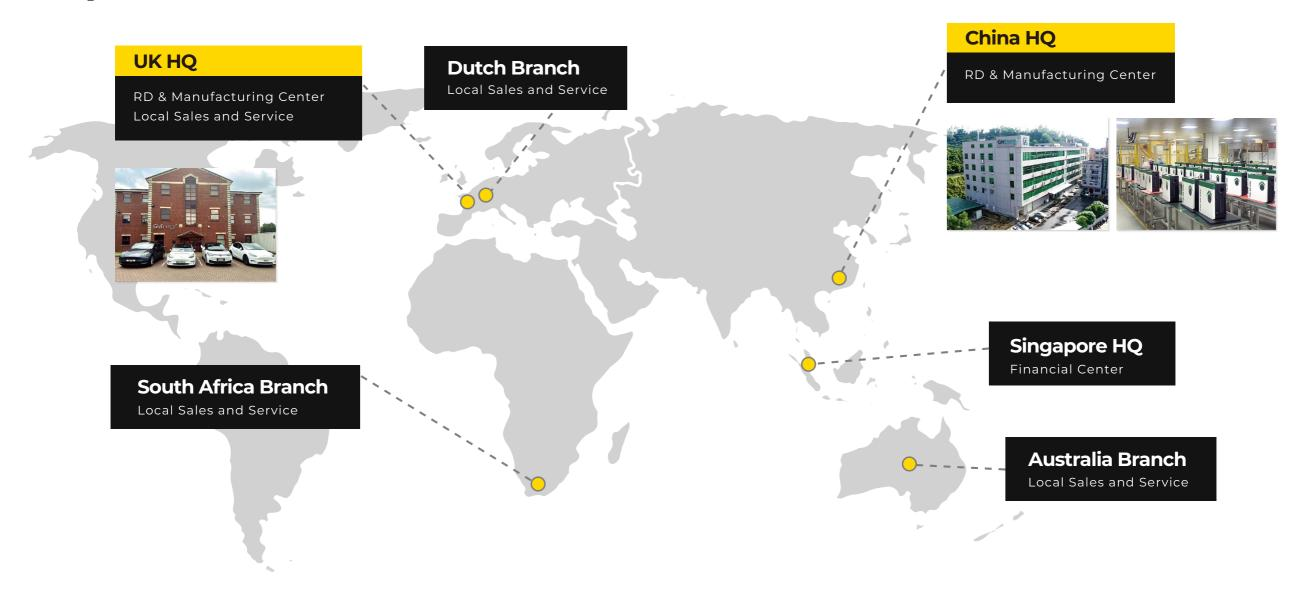


Grab all the prime, headline info on import, export, generation, demand, and battery status.

Make any ad-hoc changes you need, based on where the day is taking you.

Download completely free from Google Play or the App Store.

Global Reach, Local Expertise





Polar ESS has two dedicated R&D teams

One in the UK and one in China, focusing on developing diverse software and hardware products.



China R&D

 3S (PCS, BMS, EMS), Inverters,
 Lithium Batteries

 Residential & Commercial Solutions



Localized Manufacturing

Polar ESS operates two factories.



The China factory, covering an area of 15,000 m², produces battery packs, inverters, and commercial battery systems. It has a production capacity of 300,000 units/year and a lithium battery production capacity of 1 GWh/year. This factory is equipped with automated assembly workshops, an automated cell pack line, and an automated packing line.



The UK factory primarily manufactures EV chargers and commercial energy storage systems. It includes a custom-built R&D lab for repairing, recycling, and reusing damaged and old battery systems.

Automated Assembly Workshops



Automated Packing Line



Automated Cell Pack Line



15,000 m²

of space

300,000 units/year

production capacity



lithium battery production capacity